


Local Government Pension Scheme (Scotland) Actuarial Factors for Individual Cash Equivalent and Club Transfers from 1 October 2010

Version 2.1

Date: 27 September 2010





LGPS Scotland V2.1 - Actuarial Factors for Transfers from 1 October 2010

Table of Contents

lmp	portant notes on use of factor tables	2
1	Club & Outward CETV Factors based on CRA 60	3
	Table 1.1 – Males	3
	Table 1.2 – Females	4
2	Non-Club Incoming Transfer Factors (age 60 to convert to PA 65)	5
	Table 2.1 – Males – 60ths benefits – joiners from 1 April 2009	5
	Table 2.2 – Females – 60ths benefits – joiners from 1 April 2009	6
	Table 2.3 – Males – 80ths benefits – joiners prior to 1 April 2009	7
	Table 2.4 – Females – 80ths benefits – joiners prior to 1 April 2009	8
3	CRA or PA65 conversion factors	9
	Table 3.1 – Pension and Lump Sum Conversion Factors	9
	Table 3.2 – Special female GMP conversion factors for club or outward CETV calculations	9
	Examples 3.3 - Use of Special GMP Conversion Factors	10
4	Factors for transfers above age 59	12
	Table 4.1 – Club & outward CETVs – males	12
	Table 4.2 – Club & outward CETVs – females	12
	Table 4.3 – Non-Club incoming transfers – males – 60ths benefits	13
	Table 4.4 – Non-Club incoming transfers – females – 60ths benefits	13
	Table 4.5 – Non-Club incoming transfers – males – 80ths benefits	14
	Table 4.6 – Non-Club incoming transfers – females – 80ths benefits	14
	Table 4.7 – Special Club or outward CETV pre-1988 GMP factors for females transferring above age 59	15
	Table 4.8 – Special Club or outward CETV post-1988 GMP factors for females transferring above age 59	15
5	Adjustment for Market Conditions (AMCs)	16
	Table 5.1 – Mixed Pension & Lump sum AMCs	16
	Table 5.2 – Pension only AMCs (see note 6 on page 2)	17
6	Protected Rights Factors	18
	Table 6.1 – Males and Females	18



V2.1 - Actuarial Factors for Transfers from 1 October 2010

Important notes on use of factor tables

- 1. The factors within this note are consistent with the new HMT guidelines on the discount rate to be used for CETVs, issued in August 2010, following the announcement in the Budget on 22 June 2010 that future public service pension indexation would be in line with CPI rather than RPI from April 2011.
- 2. The Actuarial Factors in this note come into effect on 1 October 2010 and should be used for all Club (incoming and outgoing) and non-Club outgoing transfer calculations from this date.
- 3. The factors in Tables 1.1 and 1.2 may be used to calculate transfer amounts (or incoming Club service credits) in respect of benefits accrued on an 80ths or a 60ths scale. Where benefits are on a 60ths scale, the lump sum factors should be ignored
- 4. Where there is an element of service with entitlement to PA65 or a CRA above age 60, the conversion factors in Table 3.1 should be applied to the Table 1.1 or 1.2 factors.
- 5. In female incoming or outgoing Club cases and female outgoing CETV cases, that is cases covered by Table 1.2, the special GMP conversion factors in Table 3.2 should be applied in respect of females with a GMP entitlement and a CRA (or PA) above age 60.
- 6. The pension-only AMCs in Table 5.2 should be applied for calculations in respect of benefits accrued on a 60ths scale for the purpose of an outwards non-Club cash equivalent calculation. For all other types of transfer calculation, the mixed AMCs in Table 5.1 should be applied, although the pension-only AMCs are used for some other purposes, such as in divorce sharing calculations.
- 7. Table 6.1 should be used to calculate the value in respect of protected rights for both males and females.



V2.1 - Actuarial Factors for Transfers from 1 October 2010

1 Club & Outward CETV Factors based on CRA 60

Table 1.1 – Males

Age last birthday at relevant date	Gross Pension of £1 per annum	Lump Sum of £1		Pension of annum Without Partner	Adjustment for GMP of £1 pa*	Deduction for NI Modification of £1 pa
16	2.73	0.16	0.42	0.42	0.96	1.98
17	2.84	0.17	0.43	0.43	0.98	2.06
18	2.96	0.18	0.45	0.45	1.00	2.15
19	3.09	0.19	0.47	0.47	1.02	2.24
20	3.22	0.20	0.49	0.49	1.04	2.33
21	3.35	0.21	0.52	0.52	1.06	2.43
22	3.49	0.21	0.54	0.54	1.08	2.53
23	3.63	0.22	0.56	0.56	1.10	2.63
24	3.78	0.23	0.59	0.59	1.13	2.74
25	3.94	0.24	0.62	0.62	1.15	2.85
26	4.10	0.25	0.65	0.65	1.17	2.97
27	4.27	0.26	0.68	0.68	1.17	3.09
28	4.45	0.27	0.71	0.00	1.22	3.22
29	4.63	0.29	0.74	0.74	1.24	3.36
30	4.82	0.30	0.77	0.77	1.26	3.49
31	5.02	0.31	0.80	0.80	1.29	3.64
32	5.23	0.32	0.84	0.84	1.31	3.79
33	5.45	0.34	0.87	0.87	1.34	3.95
34	5.67	0.35	0.87	0.87	1.37	4.11
35	5.91	0.37	0.91	0.95	1.37	4.11
36	6.15	0.38	0.95	0.99	1.42	4.46
37	6.41	0.40	1.03	1.03	1.45	4.64
38	6.68	0.41	1.03	1.03	1.48	4.84
39	6.95	0.43	1.07	1.07	1.51	5.04
40	7.24	0.45	1.11	1.11	1.51	5.25
41	7.24 7.54	0.45	1.10	1.10	1.54	5.25 5.46
42	7.54 7.86	0.49	1.25	1.25	1.60	5.69
43	8.18	0.49	1.25	1.30	1.63	5.93
43 44						
44 45	8.52 8.88	0.53 0.55	1.35 1.40	1.35 1.40	1.66 1.69	6.18 6.43
45 46	9.25	0.55	1.45	1.45	1.73	6.70
46 47	9.23		1.45	1.43	1.73	
47 48	9.63 10.04	0.60 0.62	1.51	1.51 1.56	1.80	6.98 7.27
49 50	10.46	0.65	1.62	1.62	1.83	7.58
50 51	10.90	0.68	1.68	1.68	1.87	7.89
51 50	11.36	0.70	1.73	1.73	1.91	8.23
52 52	11.84	0.73	1.79	1.79	1.95	8.57
53	12.34	0.76	1.85	1.85	1.99	8.94
54 55	12.86	0.80	1.91	1.91	2.03	9.32
55 50	13.41	0.83	1.97	1.97	2.07	9.72
56 57	13.99	0.86	2.03	2.03	2.11	10.14
57 50	14.59	0.9	2.09	2.09	2.16	10.57
58	15.22	0.94	2.15	2.15	2.21	11.03
59	15.90	0.98	2.21	2.21	2.25	11.51

^{*}When calculating the adjustment for GMP, the factor given should be applied to the sum of the GMP amount in respect of service up to 5 April 1988 and 30% of the GMP amount in respect of service after that date. The adjustment is a deduction from the amount of an outgoing transfer (before applying the AMC) but an addition to the amount of an incoming transfer (after applying the AMC).



V2.1 - Actuarial Factors for Transfers from 1 October 2010

1 Club & Outward CETV Factors based on CRA 60

Table 1.2 – Females

Age last birthday at relevant date	Gross Pension of £1 per annum	Lump Sum of £1		Pension of £1 nnum Without Partner	Adjustment for GMP of £1 pa*	Deduction for NI Modification of £1 pa
16	2.83	0.16	0.20	0.20	0.83	2.08
17	2.95	0.17	0.21	0.21	0.85	2.17
18	3.08	0.18	0.22	0.22	0.87	2.26
19	3.21	0.19	0.23	0.23	0.89	2.36
20	3.35	0.20	0.24	0.24	0.91	2.45
21	3.48	0.20	0.25	0.25	0.92	2.56
22	3.63	0.21	0.26	0.26	0.94	2.66
23	3.78	0.22	0.27	0.27	0.96	2.77
24	3.93	0.23	0.28	0.28	0.98	2.89
25	4.10	0.24	0.29	0.29	1.00	3.01
26	4.27	0.25	0.31	0.31	1.01	3.13
27	4.44	0.26	0.32	0.32	1.03	3.26
28	4.63	0.27	0.33	0.33	1.05	3.39
29	4.82	0.28	0.35	0.35	1.07	3.53
30	5.02	0.30	0.36	0.36	1.09	3.68
31	5.22	0.31	0.37	0.37	1.11	3.83
32	5.44	0.32	0.39	0.39	1.13	3.99
33	5.67	0.34	0.40	0.40	1.16	4.16
34	5.90	0.35	0.42	0.42	1.18	4.33
35	6.15	0.36	0.43	0.43	1.20	4.51
36	6.40	0.38	0.45	0.45	1.22	4.70
37	6.67	0.40	0.46	0.46	1.25	4.89
38	6.95	0.41	0.48	0.48	1.27	5.10
39	7.23	0.43	0.49	0.49	1.29	5.31
40	7.54	0.45	0.51	0.51	1.32	5.53
41	7.85	0.47	0.52	0.52	1.34	5.76
42	8.17	0.49	0.54	0.54	1.37	6.00
43	8.51	0.51	0.56	0.56	1.40	6.25
44	8.87	0.53	0.58	0.58	1.42	6.50
45	9.24	0.55	0.60	0.60	1.45	6.78
46	9.62	0.57	0.61	0.61	1.48	7.06
47	10.02	0.60	0.63	0.63	1.51	7.35
48	10.44	0.62	0.65	0.65	1.54	7.66
49	10.88	0.65	0.67	0.67	1.56	7.98
50	11.33	0.68	0.68	0.68	1.60	8.31
51	11.81	0.70	0.70	0.70	1.63	8.66
52	12.31	0.73	0.71	0.71	1.66	9.03
53	12.83	0.76	0.73	0.73	1.69	9.41
54	13.37	0.80	0.74	0.74	1.73	9.81
55	13.94	0.83	0.75	0.75	1.76	10.23
56	14.53	0.86	0.77	0.77	1.80	10.66
57 	15.16	0.90	0.78	0.78	1.83	11.12
58	15.81	0.94	0.79	0.79	1.87	11.60
59	16.50	0.98	0.80	0.80	1.95	12.10


^{*} The adjustment for GMP is subject to the conversion factors set out in Table 3.2



V2.1 - Actuarial Factors for Transfers from 1 October 2010

2 Non-Club Incoming Transfer Factors (age 60 to convert to PA 65)

Table 2.1 - Males - 60ths benefits - joiners from 1 April 2009






V2.1 - Actuarial Factors for Transfers from 1 October 2010

2 Non-Club Incoming Transfer Factors (age 60 to convert to PA 65)

Table 2.2 - Females - 60ths benefits - joiners from 1 April 2009






V2.1 - Actuarial Factors for Transfers from 1 October 2010

2 Non-Club Incoming Transfer Factors (age 60 to convert to PA 65)

Table 2.3 - Males - 80ths benefits - joiners prior to 1 April 2009






V2.1 - Actuarial Factors for Transfers from 1 October 2010

2 Non-Club Incoming Transfer Factors (age 60 to convert to PA 65)

Table 2.4 - Females - 80ths benefits - joiners prior to 1 April 2009





V2.1 - Actuarial Factors for Transfers from 1 October 2010

3 CRA or PA65 conversion factors

Table 3.1 – Pension and Lump Sum Conversion Factors

Relevant Period (years)	Personal Pension (Male)	Personal Pension (Female)	Lump Sum (Both sexes)
0	1.00	1.00	1.00
1	0.94	0.95	0.98
2	0.89	0.90	0.95
3	0.84	0.85	0.93
4	0.80	0.81	0.91
5	0.76	0.77	0.88

<u>Notes</u>

The relevant period is the period between age 60 (or age at relevant date if greater) and the CRA (or PA65 if there is no earlier CRA). Interpolation should be used for non-integral relevant periods.

Table 3.2 – Special female GMP conversion factors for club or outward CETV calculations

CRA	Pre-88 conversion factor	Post-88 conversion factor
60	1.00	0.30
61	0.51	-0.15
62	0.04	-0.60
63	-0.41	-1.07
64	-0.84	-1.51
(or PA) 65	-1.25	-1.88

Notes

- 1) The tabulated conversion factors above should be interpolated for non-integral female CRAs.
- 2) The conversion factors should be multiplied by the female GMP factors in Table 1.2. The GMP factors in Tables 1.1, 2.1, 2.2, 2.3 and 2.4 do not require the application of conversion factors.
- 3) Following conversion, a positive GMP factor leads to a decrease in a Club or outwards CETV (before applying AMC), but an increase in a Club incoming transfer value (after applying AMC).
- 4) Following conversion, a negative GMP factor leads to an increase in a Club or outwards CETV (before applying AMC), but a decrease in a Club incoming transfer value (after applying AMC).



V2.1 - Actuarial Factors for Transfers from 1 October 2010

3 CRA or PA65 conversion factors

Examples 3.3 - Use of Special GMP Conversion Factors

All examples

Female age last birthday: 42

Pre-88 GMP: £400 pa Post-88 GMP: £500 pa

Example 1. CETV out/Club transfer-out in respect of CRA60 pre-2008 service

Critical retirement age = 60 in respect of service accrued before 31/3/2008

GMP adjustment

GMP adjustment factor from PA60 Club transfer tables (Table 1.2) = 1.37

Method 1 (direct from Table 1.2): $1.37 \times (£400 + 30\% \times £500) = £753.50$

Method 2 (using Table 3.2 conversion factors): $£400 \times 1.37 \times 1.00 + £500 \times 1.37 \times 0.30 = £753.50$

GMP adjustment is a **deduction** of £753.50 from the Club or outward CETV amount before the AMC factor is applied

Example 2. CETV out/Club transfer-out in respect of CRA63.5 pre-2008 service

Critical retirement age = 63.5 in respect of service accrued before 31/3/2008

GMP adjustment

Using Table 3.2 conversion factors:

Interpolated pre-88 GMP conversion factor for CRA= $63.5 = 0.5 \times ((-0.41) + (-0.84)) = -0.625$ Interpolated post-88 GMP conversion factor for CRA= $63.5 = 0.5 \times ((-1.07) + (-1.51)) = -1.29$

GMP adjustment factor from Table 1.2 = 1.37

Converted Pre-88 GMP factor = $1.37 \times (-0.625) = -0.8563$ Converted Post-88 GMP factor = $1.37 \times (-1.29) = -1.7673$

£400 x (-0.8563) + £500 x (-1.7673) = -342.52 - 883.65 = -£1,226.17

GMP adjustment is an **addition** of £1,226.17 to the Club or outward CETV amount before the AMC factor is applied



V2.1 - Actuarial Factors for Transfers from 1 October 2010

3 CRA or PA65 conversion factors

Examples 3.3 - Use of Special GMP Conversion Factors

Example 3. Club transfer-in calculated by reference to PA65

GMP adjustment

GMP adjustment factor from Table 1.2 = 1.37

Converted Pre-88 GMP factor for PA=65: $-1.25 \times 1.37 = -1.7125$ Converted Post-88 GMP factor for PA=65: $-1.88 \times 1.37 = -2.5756$

£400 x (-1.7125) + £500 x (-2.5756) = -685.00 - 1287.80 = -£1,972.80

GMP adjustment is a **deduction** of £1,972.80 from the AMC-adjusted Transfer Value.



V2.1 - Actuarial Factors for Transfers from 1 October 2010

4 Factors for transfers above age 59

Table 4.1 - Club & outward CETVs - males

Age last birthday at	Gross Pension of		Survivor's Pension of £1 per annum			Deduction for NI	
relevant date	£1 per annum	Lump Sum of £1	With Partner	Without Partner	for GMP of £1 pa	Modification of £1 pa	
60	15.97	1.00	2.26	2.26	2.31	12.03	
61	15.68	1.00	2.31	2.31	2.36	12.58	
62	15.39	1.00	2.35	2.35	2.42	13.16	
63	15.09	1.00	2.39	2.39	2.48	13.78	
64	14.78	1.00	2.43	2.43	2.59	14.44	

Notes

- 1) The pension and lump sum factors are subject to adjustment, where appropriate, using the Table 3.1 factors.
- 2) When calculating the adjustment for GMP, the factor given should be applied to the sum of the GMP amount in respect of service up to 5 April 1988 and 30% of the GMP amount in respect of service after that date. The adjustment is a deduction from the amount of an outgoing transfer (before applying the AMC) but an addition to the amount of an incoming transfer (after applying the AMC).

Table 4.2 - Club & outward CETVs - females

Age last birthday at	Gross Pension of	Survivor's Pension of £1 per annum			Adjustment	Deduction for NI
relevant date	£1 per annum	Lump Sum of £1	With Partner	Without Partner	for GMP of £1 pa	Modification of £1 pa
60	16.60	1.00	0.81	0.81	Use factors	12.63
61	16.32	1.00	0.81	0.81	at Tables	13.20
62	16.04	1.00	0.82	0.82	4.7 and 4.8	13.79
63	15.75	1.00	0.82	0.82		14.42
64	15.45	1.00	0.82	0.82		15.08

Notes

- 1) The pension and lump sum factors are subject to adjustment, where appropriate, using the Table 3.1 factors
- 2) The adjustment for GMP should be calculated using the special factors set out at Tables 4.7 and 4.8



V2.1 - Actuarial Factors for Transfers from 1 October 2010

4 Factors for transfers above age 59

Table 4.3 - Non-Club incoming transfers - males - 60ths benefits



Table 4.4 – Non-Club incoming transfers – females – 60ths benefits





V2.1 - Actuarial Factors for Transfers from 1 October 2010

4 Factors for transfers above age 59

Table 4.5 - Non-Club incoming transfers - males - 80ths benefits



Table 4.6 - Non-Club incoming transfers - females - 80ths benefits





V2.1 - Actuarial Factors for Transfers from 1 October 2010

4 Factors for transfers above age 59

Table 4.7 – Special Club or outward CETV pre-1988 GMP factors for females transferring above age 59

Age last birthday	CRA or PA						
at relevant date	60	61	62	63	64	65	
60	2.05	1.56	0.60	-0.32	-1.20	-2.04	
61	2.14	2.14	1.65	0.69	-0.23	-1.10	
62	2.24	2.24	2.24	1.75	0.79	-0.13	
63	2.34	2.34	2.34	2.34	1.85	0.89	
64	2.44	2.44	2.44	2.44	2.44	1.96	
Notes							

- 1) The tabulated factors above should be interpolated between columns for non-integral female CRAs
- 2) When calculating the adjustment for GMP for females aged 60 or above, the factors above should be applied to the annual amount of the pre-1988 GMP after late retirement increase of 1/7% per week.
- 3) A positive GMP factor leads to a decrease in a Club or outwards CETV (before applying AMC), but an increase in a Club incoming transfer value (after applying AMC).
- 4) A negative GMP factor leads to an increase in a Club or outwards CETV (before applying AMC), but a decrease in a Club incoming transfer value (after applying AMC).

Table 4.8 – Special Club or outward CETV post-1988 GMP factors for females transferring above age 59

Age last birthday	CRA or PA						
at relevant date	60	61	62	63	64	65	
60	0.62	0.19	-0.77	-1.69	-2.57	-3.41	
61	0.64	0.64	0.77	-0.74	-1.66	-2.54	
				_			
62	0.67	0.67	0.67	0.25	-0.71	-1.63	
63	0.70	0.70	0.70	0.70	0.28	-0.67	
64	0.73	0.73	0.73	0.73	0.73	0.32	
Notes							

- 1) The tabulated factors above should be interpolated between columns for non-integral female CRAs
- 2) When calculating the adjustment for GMP for females aged 60 or above, the factors above should be applied to the annual amount of the post-1988 GMP after late retirement increase of 1/7% per week and scheme annual increases on the post-1988 GMP at the statutory level, ie capped at 3% pa.
- 3) A positive GMP factor leads to a decrease in a Club or outwards CETV (before applying AMC), but an increase in a Club incoming transfer value (after applying AMC).
- 4) A negative GMP factor leads to an increase in a Club or outwards CETV (before applying AMC), but a decrease in a Club incoming transfer value (after applying AMC).



V2.1 - Actuarial Factors for Transfers from 1 October 2010

5 Adjustment for Market Conditions (AMCs)

Table 5.1 - Mixed Pension & Lump sum AMCs

Adjustment to be made to total transfer value calculated to allow for the current yield on the FT-Actuaries Index of the index-linked government bonds with duration of 15 years or more averaged between the 0% and 5% inflation assumptions

Age Last Birthday at Relevant	Yi	Yield on Index Linked Stocks at Relevant Date					
Date	0.0%	1.0%	2.0%	3.0%	4.0%		
16-25	1.31	1.22	1.12	1.04	0.96		
26-28	1.31	1.22	1.12	1.04	0.96		
29-31	1.31	1.22	1.12	1.04	0.96		
32-33	1.31	1.22	1.12	1.04	0.96		
34-35	1.31	1.22	1.12	1.04	0.96		
36-37	1.31	1.22	1.12	1.04	0.96		
38	1.31	1.22	1.12	1.04	0.96		
39	1.31	1.22	1.12	1.04	0.96		
40	1.31	1.22	1.12	1.04	0.96		
41	1.31	1.22	1.12	1.04	0.96		
42	1.31	1.22	1.12	1.04	0.96		
43	1.31	1.22	1.12	1.04	0.96		
44	1.31	1.22	1.12	1.04	0.96		
45	1.31	1.22	1.12	1.04	0.96		
46	1.31	1.21	1.12	1.04	0.96		
47	1.31	1.21	1.12	1.04	0.96		
48	1.31	1.21	1.12	1.04	0.96		
49	1.31	1.21	1.12	1.04	0.96		
50	1.31	1.21	1.12	1.04	0.96		
51	1.30	1.21	1.12	1.04	0.96		
52	1.30	1.20	1.12	1.04	0.96		
53	1.29	1.20	1.12	1.04	0.96		
54	1.29	1.20	1.11	1.04	0.97		
55	1.28	1.19	1.11	1.04	0.97		
56	1.27	1.18	1.11	1.03	0.97		
57	1.26	1.18	1.10	1.03	0.97		
58	1.25	1.17	1.10	1.03	0.97		
59	1.23	1.16	1.09	1.03	0.97		
60	1.22	1.15	1.09	1.03	0.97		
61	1.22	1.15	1.09	1.03	0.97		
62	1.21	1.14	1.08	1.03	0.97		
63	1.20	1.14	1.08	1.03	0.98		
64	1.19	1.13	1.08	1.02	0.98		



V2.1 - Actuarial Factors for Transfers from 1 October 2010

5 Adjustment for Market Conditions (AMCs)

Table 5.2 – Pension only AMCs (see note 6 on page 2)

Adjustment to be made to total transfer value calculated to allow for current yield on the FT-Actuaries Index of the index-linked government bonds with duration of 15 years or more averaged between the 0% and 5% inflation assumptions

Age Last Birthday at Relevant	Yie	eld on Index L	inked Stocks	at Relevant Da	ate
Date	0.0%	1.0%	2.0%	3.0%	4.0%
16-25	1.31	1.22	1.12	1.04	0.96
26-28	1.31	1.22	1.12	1.04	0.96
29-31	1.31	1.22	1.12	1.04	0.96
32-33	1.31	1.22	1.12	1.04	0.96
34-35	1.31	1.22	1.12	1.04	0.96
36-37	1.31	1.22	1.12	1.04	0.96
38	1.31	1.22	1.12	1.04	0.96
39	1.31	1.22	1.12	1.04	0.96
40	1.31	1.22	1.12	1.04	0.96
41	1.31	1.22	1.12	1.04	0.96
42	1.31	1.22	1.12	1.04	0.96
43	1.31	1.22	1.12	1.04	0.96
44	1.31	1.22	1.12	1.04	0.96
45	1.31	1.22	1.12	1.04	0.96
46	1.31	1.22	1.12	1.04	0.96
47	1.31	1.22	1.12	1.04	0.96
48	1.31	1.22	1.12	1.04	0.96
49	1.31	1.22	1.12	1.04	0.96
50	1.31	1.21	1.12	1.04	0.96
51	1.31	1.21	1.12	1.04	0.96
52	1.31	1.21	1.12	1.04	0.96
53	1.31	1.21	1.12	1.04	0.96
54	1.30	1.21	1.12	1.04	0.96
55	1.30	1.21	1.12	1.04	0.96
56	1.29	1.20	1.12	1.04	0.96
57	1.29	1.20	1.11	1.04	0.97
58	1.28	1.19	1.11	1.04	0.97
59	1.27	1.19	1.11	1.03	0.97
60	1.27	1.18	1.11	1.03	0.97
61	1.26	1.18	1.10	1.03	0.97
62	1.25	1.17	1.10	1.03	0.97
63	1.25	1.17	1.10	1.03	0.97
64	1.24	1.17	1.10	1.03	0.97



V2.1 - Actuarial Factors for Transfers from 1 October 2010

6 Protected Rights Factors

Table 6.1 – Males and Females

Age last birthday at Relevant Date	Protected Rights Factor of £1 of GMP per annum			
	Males ¹	Females ^{2,3}		
16	4.98	5.78		
17	5.08	5.90		
18	5.19	6.01		
19	5.29	6.13		
20	5.39	6.25		
21	5.50	6.37		
22	5.60	6.49		
23	5.71	6.61		
24	5.82	6.74		
25	5.93	6.87		
26	6.05	7.00		
27	6.16	7.13		
28	6.28	7.26		
29	6.40	7.40		
30	6.52	7.54		
31	6.65	7.68		
32	6.78	7.83		
33	6.91	7.98		
34	7.04	8.13		
35	7.17	8.28		
36	7.31	8.44		
37	7.45	8.60		
38	7.60	8.77		
39	7.74	8.93		
40	7.89	9.10		
41	8.04	9.28		
42	8.19	9.45		
43	8.35	9.63		
44	8.51	9.82		
45	8.67	10.00		
46	8.84	10.20		
47	9.01	10.39		
48	9.18	10.59		
49	9.35	10.80		
50	9.53	11.01		
51	9.72	11.22		
52	9.90	11.44		
53	10.09	11.67		
54 55	10.29	11.90		
55	10.49	12.14		



V2.1 - Actuarial Factors for Transfers from 1 October 2010

6 Protected Rights Factors

Table 6.1 - Males and Females - continued

Age last birthday at Relevant Date	Protected Rights Factor of £1 of GMP per annum	
	Males ¹	Females ^{2,3}
56	10.70	12.39
57	10.91	12.64
58	11.12	12.89
59	11.34	13.42
60	11.57	13.73
61	11.82	13.55
62	12.08	13.37
63	12.35	13.18
64	12.87	12.98

Notes:

- 1. When calculating the value of the protected rights for **males**, the factor given should be applied to the annual amount of the GMP accrued in respect of service up to 5 April 1988, plus 1.15 times the annual amount of the GMP accrued in respect of service after that date.
- **2.** When calculating the value of the protected rights for **females**, the factor given should be applied to the annual amount of the GMP accrued in respect of service up to 5 April 1988, plus **1.20** times the annual amount of the GMP accrued in respect of service after that date.
- **3.** When calculating the value of the protected rights for **females aged 60 or above**, the factor given should be applied to the annual amount of the GMP after late retirement increase of **1/7% per week**. The factor given should be applied to the annual amount of the GMP accrued in respect of service up to 5 April 1988, plus **1.20** times the annual amount of the GMP accrued in respect of service after that date.
- **4.** The Adjustment for Market Conditions Factor should continue to be applied as usual.